



The powerful, flexible, single-loop fire panel



Advanced – Made in the UK. Trusted around the world

At Advanced, we're committed to creating a safer future. We deliver fire protection and life safety solutions that protect people and property in more than 80 countries across the globe.

Our products are shaped by decades of research and development expertise as well as ongoing investment in new technologies. This ensures they provide years of high performance and reliability – for ultimate peace of mind.


Everything we deliver is rigorously tested and approved to exacting quality standards – which is why Advanced products are trusted by customers the world over and synonymous with **quality, performance** and **ease of use**.

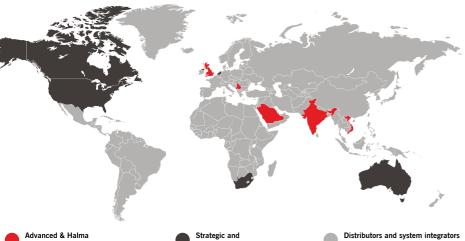




We understand that few fire protection challenges are the same, so as well as our mass-customised ranges, we also offer fully-customised solutions. This flexibility gives you complete control over the functions, format and finish of products to suit your site's unique specification.

We are dedicated to providing excellent service and have an international network of offices and agents to help you access sales support with ease – wherever you are in the world.







In addition, our training and technical services are free of charge to all our direct customers and consistently rated as excellent.

For added reassurance, Advanced is part of the safety sector of FTSE 100 company Halma plc. This global group of life-saving technology companies has a clear purpose to grow a safer, cleaner, healthier future for everyone, every day.



Contents

About Advanced	2
Your Go-to solution	4
Go features and benefits	6
Comparison table	8
Easy configuration	10
Multiprotocol flexibility	11
Wireless versatility	12
Go for powerful, flexible service reporting	13
Good to Go – typical uses	14
Go training	16
Go technical support	17
Technical specifications	18
Parts list/order codes	19



2

Your new 'Go-to' solution from Advanced



- is the new-generation, single-loop fire alarm control panel from Advanced.
- brings you easy, costeffective access to popular premium features from our MxPro 5 range in a simpler, non-networkable panel.
- is the ideal solution for all your small to medium-sized sites where networking's not needed, but quality, performance and ease of use are.



Standalone fire protection for complete peace of mind.



Easy to install and use

Time is money, so we've built in a host of features that make Go a breeze to install, configure and use.

- An easy-fit chassis and unique door design ensure installation is fast and fuss-free
- Familiar controls and menus mean there's no lengthy learning curve
- A new, intuitive ConfigTool makes setup quicker and easier than ever
- A powerful design checker allows you to prove your system will work without visiting site
- If you do need support, our highly rated technical services team's got your back with advice, tips and training.



Fast and efficient

Go is designed with speed and efficiency in mind.

 Built-in peripherals including USB, RTC and ethernet ports as well as the latest microcontroller technology for speed and versatility.



Feature-rich and flexible

We understand that small sites aren't always simple, so we've packed Go with flexibility to give you the best of all worlds.

- A wide range of cause-and-effect programming to suit your site
- Comprehensive false alarm management and reduction options to minimise unwanted alarms
- Enhanced diagnostics for fewer faults, faster fixes and better performance
- 15 zonal LEDs as standard for clearer control at no extra cost
- Compatibility with three leading detector protocols for greater design and maintenance freedom plus wired and wireless versatility
- A choice of two panel address sizes so you only buy the capacity you need.



Ready for you now... and for the future

We understand that fire protection solutions need longevity.

• Go's state-of-the-art technology ensures high performance today – and for years to come.

 $\mathbf{4}$

Go features and benefits



Panel comparison

Go – MxPro 5 1-Loop Panel Comparison



	Note	Go/Go+	
	Date of first manufacture	Date: 2021	
	Menu response time (integrated display and keyboard)	12MBps	
	Maximum number of loops	1	
	Loop current	500mA	
	Maximum addresses per loop EN54-2: < 512 detection devices/panel	Go+: 126 (Apollo); 127 (Hochiki); 240 (Hyfire) Go: 50 (Apollo, Hochiki, Hyfire)	
Specification	Protocol(s)	Apollo Hochiki Hyfire	
Spe	Number of inputs on board	2 (1 key switch, 1 monitored)	
	Number of sounder outputs on board	2 @ 1A each NB: Max. 1A load (1A programmable)	
	Number of relay outputs on board	3 (1A 30VAC/DC (max) to 10mA 5V (min))	
	Other monitored I/O	3 i/o for fire fault routing	
	Number of events	5000 event and diagnostic + 500 fire	
	Aux supply	100mA (with extra PCB GOP-001)	
	Battery standby	Up to 2 x 12V, 7Ah Max (typically 24hr hr standby only)	
	Max. number of zones	50	
	Networkable, repeaters	No	
	Max. number of zones on network	-	
	Max. number of panels in network	-	
	Programmable push buttons	-	
ion	Zonal LED	15 integrated	
Function	Next-generation PC ConfigTool	Supported	
<u></u>	RS232 communication	No	
	RS485 communication	No	
	USB communication	Yes (USB type B interface for PC connection)	
	Ethernet communication	Yes (10-Base-T, 100-Base-T)	
	BMS module onboard/external/3rd party	No	
	Graphic software	No	
	Dimensions HxWxD mm	345 x 345 x 87	
tion	Semi recess	No	
alla	Access door	Innovative 'no hinge' door for quick removal and easy installation	
Installation	Availability	Distribution and direct	
	Warranty	3 years	
ory	EN54-2:1997 +A1:2006 (control and indicating equipment)	Yes (FM)	
Regulatory	EN54-4:1997 +A1:2002 +A2:2006 (power supply equipment)	Yes (FM)	
Reg	EN54-13 (2005, 2017)	No	



Section 1
MY 5101
MX-5101 Date: 2010
38kBps
1
500mA
126 (Apollo); 127 (Hochiki)
240 (Hyfire); 254 (Nittan)
Apollo Hochiki Hyfire Nittan
9
2 @ 1A each
2 (expandable to 4)
Full P-Bus support
5000 event and diagnostic + 500 fire
500mA
Up to 2 x 12V, 7Ahr >24Ahr
200
Yes
2000
200
4
20 (programmable)
Not supported
Yes
Yes (P-Bus)
Yes (USB type B interface for PC connection)
Yes (module)
3rd party
Yes
345 x 345 x 87
Yes
Keylock with 2 hinge-pins
Distribution and direct
3 years
Yes (FM)
Yes (FM)
Yes (BSI)



Our easiest configuration software yet

Our new ConfigTool, supported by Go, is clear, intuitive and makes setup fast, flexible and fuss-free.



The installer automatically adds the USB device drivers to Windows, so you don't have to. This means you can connect your PC to the Go panel and begin communication straight out of the box.

Improved user interface

We've updated the user interface with speed and efficiency in mind. You can access most operations from the program menu, along with a description of each function. We've also changed many of the editors to make best use of screen space, and to support multiselect, reducing design setup time.



Fast communication

Go transfers configuration settings to/from the panel at over 300 times the speed of other panels.

Integration of device and input/output editing

You can see all the devices fitted by address in a grid layout.

Simply by selecting an address, you can configure all device inputs and outputs from the same screen.



A range of specially designed features bring you a host of time-saving benefits:



Fast loading and saving

The near-instant loading and saving of files saves you time and money.

Design checker

Cause and

effect checking

Cause and effect checking is greatly improved, making

it possible to prove a design

actually having to go to site.

and correct any mistakes without

A sophisticated design check takes place on upload to highlight common problems. This stops you uploading designs with major issues, saving you fault-finding time. You can also run a more in-depth design checker y time to see information about any problems and warnings that arise.

Quick support

As intuitive as the ConfigTool is, you may occasionally need a reminder about its functions, so we've included a user manual in

menu that you



Multiprotocol flexibility

We've designed Go to give you plenty of protocol options and choice.

Compatible with Apollo, Hochiki and Hyfire on wired systems, our multiprotocol approach:



 puts you in control of which devices you use to best suit the needs of your site.



 ensures you have the freedom to decide – where you buy, who installs and how you maintain – your system. No costly, inconvenient tie-ins.



 ensures you're in charge of your fire system budget – now and in the future.



We've added an extra layer of flexibility too. Go is available in two configurable address sizes, so you only pay for what you need.

The **Go** panel is ideal for the smallest sites of up to 50 addresses.

The **Go+** panel allows you the maximum number of addresses for your chosen protocol (see table).

Number of addresses by panel and device protocol

	apollo	Hyfire	HOCHIKI
Go	50	50	50
Go+	126	240	127

Wireless versatility

Go is also compatible with the leading wireless detector protocols.

Choose from Apollo Reach, Apollo Xpander, EMS Firecell, Hochiki Ekho and Hyfire Taurus. For full details, please contact your Regional Sales Manager or email enquiries@advancedco.com

10



Advanced Performance. Wireless Versatility.

Compatible with leading detector protocols

Looking for a flexible range of wireless fire safety solutions you can trust?

Look no further than Advanced.

Whether you need a fast-fit fire system upgrade, wired and wireless hybrid adaptability, or versatile fire panels compatible with the leading wireless protocols*, Advanced brings you fire safety peace of mind.

Creating a safer future

*Compatible with Apollo Reach, Apollo Xpander, EMS Firecell, Hochiki Ekho and Hyfire Taurus.



Go for powerful, flexible service reporting

Go brings you full access to all the features and benefits of our popular ServiceTool.

Simply connect your PC to the fire panel using a USB cable and you'll be able to:

- Download service reports
- Inspect device history
- · Keep track of service schedules
- · Demonstrate proof of servicing.

You can filter your data to suit your exact needs according to:

- · Network node number
- · Zone number
- · Device type
- Loop number Network node ID.

- Create custom categories containing specific devices tagged for quick identification
- Customise reports to show the information you need and export them as PDF, Excel or HTML files.



Get quick and easy access to a panel's complete device data - both historic and real time via USB cable.

· No more time-consuming manual data extraction and reporting.



View a panel's complete device history, including when it was installed and last:

Disabled

- Tested
- Enabled
- Provides proof of a panel's status at any given point in time e.g. on commissioning.
- · All data is stored, so none is overwritten and lost.



Get an 'at-a-glance' view of the current status of a panel's devices.

· Easily spot devices that haven't been tested so you can check the accuracy of third-party servicing reports.



Use customised data filters to quickly spot how frequently particular devices go into fault.

· Helps you to focus on potential trouble spots and ensure they are checked during servicing.



Identify devices not recently checked and highlight them with flags so they're prioritised on the next service visit.

 Keep on top of service schedules so you never miss a deadline again.



Choose the data you want to extract from the panel using a wide range

· Create completely customised reports in PDF, Excel and HTML formats that are easy to use, send, store and compare.

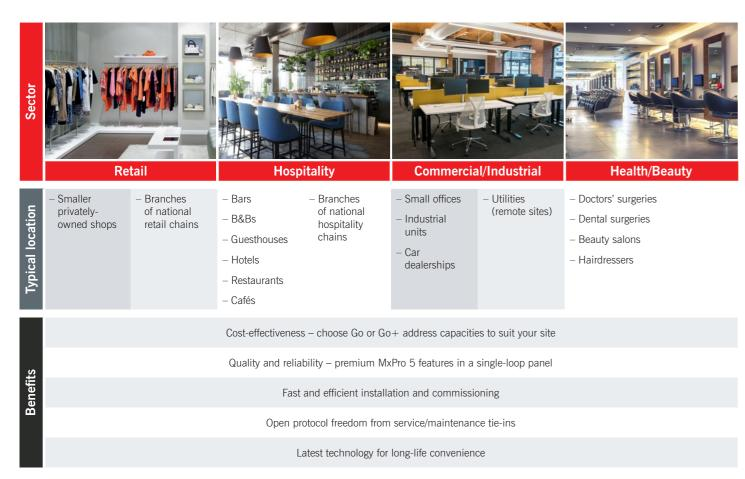


View drift data, realtime temperature and analogue values.


Predict which devices are becoming contaminated so you can clean/replace them before they cause false alarms.

Good to Go – easy solutions to common problems

Packing power and flexibility into a non-networkable, single-loop panel, Go's additional features make it the ideal solution for a wide range of smaller, single-panel sites.









4

Go training



We offer our direct customers a wide range of training courses, conducted both in person and online. We offer a dedicated course on the Go panel which includes the following topics:


- Panel features
- Installation and maintenance
- PC configuration
- Solutions






For further information or to book your place, please visit advancedco.com/training-support or contact our technical support team:

Email: tech@advancedco.com Phone: 0345 894 7000, option 1







Technical support

Highly rated customer support. Available by telephone and online.

As an Advanced customer, you have access to a host of helpful advice and support.

This includes a wealth of online information, from 'how to' videos to datasheets and detailed product manuals. Simply complete one of our online forms and you'll be able to access a range of additional services, previously available to those with an Advanced360 account.



Services include:

- Technical support available by phone and online from one of our experienced technical support engineers.
- Training view dates available.
 Direct customers can book training online and will be sent training certificates by email. If you need to access a previous training certificate, simply complete an online request form. All non-direct customers should book training through their distributor.



- Software download software and save your software packages by installation/site.
- Literature download manuals, specifications, approved partner certificates, technical information and more.
- Warranty Download our warranty statement.

advancedco.com/training-support

Go technical specifications

Technical specifications		
Part Numbers	Go1, Go1V, Go1+, Go1V+	
Enclosure	Steel IP30 RAL7035	
Dimensions	H x W x D mm 345 x 345 x 87	
Weight (excluding batteries)	4Kg	
Temperature Range	-5 C to 40 C	
Humidity (RH)	95% max	
Cable Entries (20mm knockouts)	14x top	
AC Supply	220-240V, 50 – 60 Hz, 1.0A max	
Safety	EN62368-1, Class 1, Pollution Degree 2, Overvoltage Category II	
Battery Capacity	24V 4Ah Internal (min) 24V 7Ah Internal (max)	
Charging Current	0.35A Temp Compensated	
Deep Discharge Cut-off	19.5V	
Power Supply	On-board 24V DC, 1.5A High Efficiency Off-Line Switched Mode	
Power Supply	18.0V – 28.0V	
Ripple (Vpkpk)	Up to 1.0V	
Max Battery Ohms	1.8Ω 0.1Ω	
lmax(a)	1.15A	
Imax(b) ²	1.5A	
Number of Fire Zones	50 max	
Number of Loops	1	
Loop Current ³	500mA max	
Protocols	Apollo; Hochiki; Hyfire	
Sounder Outputs ³	2 x 1A Programmable (1A total)	
Relay Outputs	3 x1A 30VAC/DC (max) to 10mA 5V (min) Programmable	
Auxiliary Output ^{3 4}	24V DC, 100mA (with GOP-001 Fitted)	
Display	LCD White backlit 240 x 64 Graphical LCD	
Programmable Inputs	1 x Key Switch, 1 x monitored	
USB	USB type B interface for PC connection	
Network	None	
Ethernet	10-Base-T, 100-Base-T	
Event Log	5000 Event and Diagnostic + 500 Fire	

- 1 Minimum/maximum specifications for the AUX and Sounder outputs. Detector Loop voltage is not dependant on AC or battery voltage.
- 2 Only applicable if the panel is configured to turn off the charger in alarm. Otherwise Imax(b) = Imax(a).
- 3 Total output current from panel not to exceed Imax(b) less internal power consumption.
- 4 Aux supply tracks a maximum of 0.5V below battery terminal voltage when no mains supply is available.

Maximum Addresses			
EN54-2: not more than 512 detection devices	N54-2: not more than 512 detection devices per panel.		
Go1, Go1V	Apollo, Hochiki, Hyfire	50 addresses	
Go1+, Go1V+	Apollo	126 addresses	
	Hochiki	127 addresses	
	Hyfire	240 addresses	

Go parts list and order codes

Go			
Go1	Go1 – 1-Loop Fire Alarm Panel (Apollo/Hochiki) Apollo/Hochiki Protocols 50 addresses		
Go1V	Go1V – 1-Loop Fire Alarm Panel – Hyfire (AV) Protocol	50 addresses	
Go+			
Go1+	Go1+ - 1-Loop Fire Alarm Panel (Apollo/Hochiki) Apollo/Hochiki Protocols	126/127 addresses	
Go1V+	Go1V+ - 1-Loop Fire Alarm Panel - Hyfire (AV) Protocol	240 addresses	
Options			
GOP-001	GO1 PBUS Adaptor Card		
MXP-532	Mx-5000 Routing/Protection Interface		
MXP-506	Mx-5000 Routing Termination Card		

Ready to Go?

Go is available to order in the UK through your usual Advanced supplier.

Your dispatch and anticipated delivery date will be confirmed upon order placement.

To discuss your requirements, please contact your sales representative, call us on **0345 894 7000**, or you can send an enquiry to **customerservices@advancedco.com**. Alternatively, you can visit our website: **www.advancedco.com** where you will find a host of information about our full range of products and services.





Email: enquiries@advancedco.com Web: www.advancedco.com



in Advanced



Advanced Fire



Go and all other Advanced product brands are trademarks of Advanced Electronics Ltd. All rights reserved.

